## **Bioresearch Communications**

Volume 02, issue 01, January 2016.





Journal Homepage: www.bioresearchcommunications.com

### **Original Article**

# Effect of different saw dust substrates on the growth and yield of Oyster Mushroom (*Pleurotus florida*)

# Md. Harun-or-Rashid<sup>1</sup>, Debu Kumar Bhattacharjya<sup>1\*</sup>, Ratan Kumar Paul<sup>2</sup>, Md. Samsur Rahaman<sup>3</sup>, Md. Saifur Rahaman<sup>4</sup>, Md. Nuruddin Miah<sup>1</sup> and Kamal Uddin Ahmed<sup>1</sup>

<sup>1</sup>Department of Biochemistry, Sher-e-Bangla Agricultural University, Dhaka, Bangladesh. <sup>2</sup>Department of Chemistry, Pabna University of Science and Technology, Pabna-6600, Bangladesh. <sup>3</sup>Department of Applied Chemistry, Islamic University, Kushtia-Jhenaidah Hwy-7003, Bangladesh. <sup>4</sup>Institute of Radiation and Polymer Technology, Atomic Energy Research Establishment, Bangladesh Atomic Energy Commission, Dhaka, PO. Box 3787, Bangladesh.

**ABSTRACT:** The present study was to analyze the effect of different saw dust substrates, namely *Ficus carica* (Fig tree, **T**<sub>2</sub>), *Albizia saman* (Rain Tree, **T**<sub>3</sub>), *Swietenia mahagoni* (Mahogany tree, **T**<sub>4</sub>), *Leucaena leucocephala* (Ipil ipil tree, **T**<sub>5</sub>), *Eucalyptus obliqua* (Indian gum tree, **T**<sub>6</sub>) and mixture of all five tree sawdusts (**T**<sub>1</sub>), supplemented with 30% wheat bran and 1% lime, on the growth and yield performance of *Pleurotus florida* (Oyster mushroom). The highest average number of effective fruiting body (48.36g) was obtained from T<sub>4</sub> sawdust substrate followed by T<sub>1</sub>, T<sub>5</sub>, T<sub>2</sub>, T<sub>3</sub> and T<sub>6</sub> respectively. The highest average weight of individual fruiting body (4.31g) was found from T<sub>3</sub> sawdust substrate followed by T<sub>5</sub>, T<sub>2</sub>, T<sub>1</sub>, T<sub>6</sub> and T<sub>4</sub> respectively. The highest amount of biological yield (356.6g), economic yield (354.3g) and dry yield (35.43g) were found from T<sub>3</sub> followed by T<sub>5</sub>, T<sub>6</sub>, T<sub>4</sub>, T<sub>1</sub> and T<sub>2</sub>. The highest biological efficiency (212.8%) was obtained from T<sub>3</sub> sawdust substrate followed by T<sub>1</sub>, T<sub>2</sub>, T<sub>6</sub>, T<sub>5</sub> and T<sub>4</sub>.

KEYWORDS: Pleurotus florida, Growth, Yield, Sawdust, Spawn, Wheat bran

**CITATION:** Rashid, M. H., Bhattacharjya, D. K., Paul, R. K., Rahaman, M. S. Rahaman, M. S., Miah, M. N., Ahmed, K. U. 2016. Effect of different saw dust substrates on the growth and yield of Oyster Mushroom (*Pleurotus florida*). *Biores Comm.* **2**(1), 193-199.

CORRESPONDENCE: Debu Kumar Bhattacharjya, E-mail: debu@sau.edu.bd

### INTRODUCTION

Lately, an increase in food prices due to high biofuel prices has caused food scarcity in many countries. Cultivation of mushrooms is a very reliable and profitable option to alleviate hunger and malnutrition in a world of rising food prices. Most of the Bangladeshi people have been suffering from malnutrition. Mushroom could substantiate the suffering from malnutrition to some extent. For this potential dish item, works on the growth and yield performance analysis are not available in the country.

Interests in cultivation of edible mushrooms (*Pleurotus spp.*) is thus gaining importance rapidly which can create working area, employment opportunity in urban and rural area<sup>1</sup> and also ensure the availability of it's at low price and for recycling of agricultural wastage<sup>2-4</sup>. With the acquisition of more knowledge about the edible and poisonous mushrooms and the development of cultivation methods of few mushrooms, the utilization of different fungi as food during the modern time has definitely increased.

Edible fungi, Oyster mushrooms belong to the genus *Pleurotus*, family-*Pleurotaceae*<sup>5</sup>. In different parts of the world *Pleurotus* species are delicacies because of their excellent flavor and taste<sup>6-11</sup>. Because of the well-known capability to convert crop residues to food proteins, oyster mushrooms are the easiest and least expensive commercial mushrooms to grow.

Mushroom substrates may be defined as a kind of lingocellulosic material which supports the growth, development and fruiting of mushroom<sup>12</sup>. However, supplementation of the substrates with various materials is recommended prior to spawning for enhancement of the yield of mushrooms. To improve growth and yield of mushroom, various supplements can be added to the substrates<sup>13</sup>. It is well known that, mycelium growth and mushroom production both are affected by cellulose, hemicelluloses and lignin proportions along with nitrogen content of the cultivating substrate<sup>14</sup>.

Sawdust is produced in a large scale by the saw-mill industries as a byproduct. As a result, it is readily available and a possible alternative for solving the cultivation problem of mushrooms. On the other hand, wheat bran is rich in protein (~14%), carbohydrates (~27%), minerals (~5%), fat (~6%) and B vitamins<sup>15</sup>. Besides these nutritional values, it is cheap and readily available. Several attempts to incorporate bran from various sources into cereal products as a high protein and fiber sources are reported in the literature. Reports on the cultivation of mushrooms on solid substrates such as sawdust and different agricultural wastes such as rice bran, wheat bran, sugarcane bagasse, rice husks, coconut fiber, peanut hulls, banana leaves etc. can be found in the literature<sup>8, 16-20</sup>.

Few works have been done on the performance of different species of oyster mushroom grown on the agricultural

byproducts, wastes, grasses as substrates in mushroom cultivation is of recent history in Bangladesh. Cultivation of Oyster mushrooms (*Pleurotus.spp.*) has been provoked by the environmental conditions of Bangladesh<sup>21-22</sup>. Oyster mushroom requires high humidity (80-90%) and high temperature (25-30 °C) for the vegetative growth called spawn running and lower temperature (18-25 °C) for fruit body formation<sup>23</sup>.

Thus, the objective of this work was to evaluate influence of locally available sawdust of different trees with wheat bran 30% and 1% lime on growth and yield so as to find out the suitable sawdust substrate for cultivation of *Pleurotus florida*.

#### MATERIALS AND METHODS

#### **Experimental location and Materials**

The experiment was carried out at the Mushroom Culture House (MCH), Biochemistry laboratory of the Department of Biochemistry, Sher-e-Bangla Agricultural University, Dhaka, Bangladesh and National Mushroom Development and Extension Center (NAMDEC) laboratory, Savar, Dhaka, Bangladesh. All the chemicals used were collected from Merck (Germany), Wako Pure Chemicals Industries Ltd. and JHD (China). The samples were weighted by electric balance (KEY: JY-2003; China) and heated in a muffle furnace (Nebertherm: Mod-L9/11/c6; Germany). Fruiting body of Oyster mushroom (*Pleurotus florida*) was collected from National Mushroom Development and Extension Center (NAMDEC), Saver, Dhaka, Bangladesh.

#### Cultivation and Harvesting of Pleurotus Florida Mushroom

*Pleurotus florida* mashroom was grown on different sawdust substrates, namely, fig tree (*Ficus carica*,  $T_2$ ), rain tree (*Albizia saman*,  $T_3$ ), mahogany tree (*Swietenia mahagoni*,  $T_4$ ), ipil ipil tree (*Leucaena leucocephala*,  $T_5$ ), Indian gum tree (*Eucalyptus obliqua*,  $T_6$ ) and a control ( $T_1$ ), supplemented with 30% wheat bran and 1% lime in the spawn packets<sup>24-26</sup>. Study on the growth and yield of the mushroom were done after harvesting the mushroom samples.

#### **Growth and Yield Performance Analysis**

*Mycelial Growth* (%): Full packet as a full unit was fixed to determine the mycelial growth was counted and generally the data was taken at every two days intervals.

*Mycelium Running Rate in Spawn Packet (cm):* After the mycelium colony cross the shoulder of the packet the mycelium running rate for each type of substrate was measured. The linear length was determined at different places of packets described by *Sarker et al.*  $(2007)^{27}$ .

$$\mathbf{MRR} = \frac{\mathbf{L}}{\mathbf{N}} \, \mathbf{cm/day}$$

Where, L = Average length of mycelium running for different places (cm) and N= Number of days

*Days Required for Completing Mycelium Running:* The required days from inoculation to completion of mycelium running were measured.

*Average Number of Fruiting Body/Packet:* Welldeveloped fruiting body number was recorded. Dry and pinheaded fruiting bodies were discarded but tiny fruiting bodies were included in counting.

Average Weight of Individual Fruiting Body/Packet: Average weight of individual fruiting body was estimated by the ratio of total weight of fruiting body per packet to the total number of fruiting body per packet.

*Biological Yield (g):* Biological yield per 500 g packet was estimated by weighing the whole cluster of fruiting body without removing the lower hard and dirty portion.

*Economic Yield:* Economic yield per 500 g packet was recorded by weighing all the fruiting bodies in a packet after removing the lower hard and dirty portion.

**Dry Yield:** About 50g of randomly selected mushroom sample was taken in a paper envelop and was weighed correctly. The mushroom was oven dried at 72 °C temperature for 24 hours and weighed again. The weight of blank envelop was subtracted from both the weight. The dry yield was calculated using the formula described by *Sarker et al.*  $(2007)^{27}$ .

**Biological Efficiency:** Biological efficiency was determined by the formula described by Ahmed *et al.*  $(2013)^{34}$ .

 $\label{eq:biological} \begin{array}{l} Biological efficiency = \\ \hline Totalbiologicalweight(g) \\ \hline Totalweight substrateusesd(g) \\ \end{array} \times 100.$ 

*Cost Benefit Ratio:* The benefit cost ratios for different low cost substrate were computed based on present market price of mushroom and cost of different inputs in the markets<sup>27</sup>.

#### **Statistical Data Analysis**

Microsoft Office Excel 2013 was used to analyze various parameters by following standard statistical method by considering, 5 treatments with 3 replications and 1 spawn packets in each replication. The collected data were analyzed for partitioning the total variance using computer operated MSTAT-C programme. The data for the characters considered in the present experiments were statistically analyzed by the Complete Randomized Design (CRD) and Randomized Complete Block Design (RCBD) method. The analysis of variance was conducted and means were compared following least significant difference (LSD) test at 1% and 5% level of probability for interpretation of results were the formula found in the literature<sup>28</sup>.

#### **RESULTS AND DISCUSSION**

Effect of Different Sawdust Supplemented with Wheat Bran on the Growth of *Pleurotus Florida* 



Effect on Mycelium Running Rate (Days): Statistically similar mycelium running rates were found for different treatments but they varied from each other numerically. The highest mycelium running rate (0.63cm) was detected from  $T_4$  followed by those for  $T_3$ ,  $T_2$ ,  $T_1$  and  $T_5$  (Table 1). The lowest mycelium running rate (0.55cm) was observed from  $T_6$  (Table 1). The present findings corroborated with the findings of previous workers (Sarker *et al.*, 2007; Khan *et al.*, 1991; Kalita *et al.*, 2001)<sup>27, 29-30</sup>. Khan *et al.* (1991) reported that sawdust amended with different organic supplement like wheat chaff, wheat bran, paddy straw, cotton waste etc. provided suitable condition for spawn running<sup>29</sup>. Kalita et al. (2001) reported the completion of spawn running may require 17 days from 22 days depending on the use of different substrates<sup>30</sup>. Sarker et al. (2007) found that the mycelium running rate of Oyster mushroom greatly influenced with the supplement of wheat brans in different levels<sup>27</sup>.

Effect on Time from Stimulation to Primordia Initiation (Days): Numerically highest time from stimulation to primordia initiation (8.67 days) was observed from  $T_6$ followed by  $T_5$ ,  $T_3$ ,  $T_4$  and  $T_2$  (Table 1). The lowest value (6.33 days) was shown by  $T_1$  substrate (Table 1). The present findings corroborated with the findings of previous researchers (Amin et al., 2007; Sarker et al., 2007)<sup>25, 27</sup>. Sarker et al. (2007) observed that duration from primordia initiation to first harvest of Oyster mushroom was significantly lower as compared to control where no supplement was used and the duration required for total harvesting of Oyster mushroom increased with the level of supplement used<sup>27</sup>. Amin et al. (2007) found significant differences among the level of supplements used for preparing the substrates<sup>25</sup>. In the present study, the time required for total harvest also decreased with the levels of supplements increased compared to rice straw alone.

Effect on Time from Primordia Initiation to Harvest (Days): Lowest time from primordia initiation to harvest (3.33) was observed from  $T_2$  and  $T_5$  followed by  $T_1$ , which was also statistically similar to  $T_6$  (Table 1). The highest time from primordia initiation to harvest (4.00) was found from  $T_3$  followed by  $T_4$  (Table 1). The result of the present study matches the findings found in the literature (Shah et *al.*, 2004, Khan *et al.*, 2001; Dhoke *et al.*, 2001; Royse, 2002)<sup>7, 31-33</sup>. Shah *et al.* (2004) found that fruiting bodies of oyster mushroom became suitable for harvesting within 3-6 day of primordia initiation in the spawn packet<sup>7</sup>. Khan *et al.* (2001) reported that after spawn running pinhead formation took 7-8 days and fruiting body formed after 3-5 days, sporocarps may be harvested after 10-12 days<sup>31</sup>. Dhoke et al. (2001) found significant effect of different agro-wastes on the yield of oyster mushroom<sup>32</sup>. The days required for first picking varied from 11.25-12.00 and the final picking completed in 42.25 to 43.50 days depending on different substrates. According to Royse (2002) an increased spawn rate decreased the number of days to production<sup>33</sup>.

# Effect of Different Sawdust Supplemented with Wheat Bran on the Yield of *Pleurotus Florida*

*Effect on Average Number of Primordia:* Significantly highest average number of primordia (86.67) was noted from  $T_4$  followed by  $T_1$ ,  $T_2$ ,  $T_5$  and  $T_3$  (Table 1). The lowest average number of primordia (61.00) was shown by  $T_6$  (Table 1). The result of the present findings keeps in with the literature<sup>34</sup>.

Effect on Average Number of Fruiting Body: Significantly highest average number of fruiting body (61.23) was found from  $T_4$  followed by  $T_1$ ,  $T_2$ ,  $T_5$  and  $T_3$ (Table 1). The lowest average number of fruiting body (45.63) was observed from of  $T_6$  (Table 1). The findings are in accordance with the findings of previous scientists (Amin *et al.*, 2007; Sarker *et al.*, 2007; Yoshida *et al.*, 1993)<sup>25, 27, 35</sup>. Yoshida *et al.* (1993) reported that the number of fruiting bodies was lower, but increased when the substrates was mixed with different supplements<sup>35</sup>. Sarker *et al.* (2007) found that the number of primordia increased with the levels of supplement and continued up to a certain range<sup>27</sup>. Amin *et al.* (2007) reported that the number of primordia grown on different substrates differed significantly<sup>25</sup>.

Effect on Average Number of Effective Fruiting Body: Similar trend was found in the average number of effective fruiting body where significantly highest value was detected from  $T_4$  (48.62) followed by  $T_1$  which was statistically similar to  $T_5$  and  $T_2$ . The lowest value (34.74) was found from  $T_6$  (Table 1). The result of the present findings keeps in with the results observed by many researchers (Amin et al., 2007; Sarker et al., 2007; Ahmed et al., 2013; Yoshida et al., 1993)<sup>25, 27, 34, 35</sup>. Yoshida et al. (1993) reported that the number of effective fruiting bodies was lower, but increased when the substrates was mixed with different supplements<sup>35</sup>. Sarker *et al.* (2007) found that the number of primordia increased with the levels of supplement and continued up to a certain range and decline thereafter<sup>25</sup>. In the present study the average number of effective fruiting body increased up to 10 % of wheat bran used as supplement and decreased thereafter. The comparative similar findings were also found by Amin et al. (2007) and Ahmed et al. (2013) in a similar type of experiment<sup>25, 34</sup>

Effect on Average Weight of Individual Fruiting Fody (g): Numerically highest value (4.31) was shown by  $T_3$  followed by  $T_5$  (4.18),  $T_2$  (4.07),  $T_1$  (3.62),  $T_6$  (3.22) and the lowest value (2.94) was shown by  $T_4$  (Table 1). Sarker *et al.* (2007) found similar results and reported that the individual weigh of fruiting body ranged from 1.33g-1.59g, which was more or less similar to this study<sup>27</sup>.

*Effect on Average Length of Stripe:* Significantly highest value was shown by  $T_4$  (1.43) followed by  $T_1$ ,  $T_2$ ,  $T_3$ ,  $T_5$  and lowest by  $T_6$  (1.17) (Table 1). The result of the present study matches with the findings of previous scientists (Sarker *et al.*, 2007)<sup>27</sup>. Sarker *et al.*, (2007) reported that the stripe length of *Pleorotus spp.* on different substrate varied from 1.93-2.97 cm and the diameter ranged from 0.74-1.05 cm<sup>27</sup>.

*Effect on Average Thickness of Pileus:* The highest average thickness of pileus was found under  $T_2$  (0.73) followed by  $T_4$ ,  $T_3$ ,  $T_5$ ,  $T_1$  and lowest average thickness of pileus was observed from  $T_6$  (0.57) (Table 1). The results of the present findings keep in with the findings of Sarker *et al.* (2007), who reported that the thickness of pileus ranged from 0.50-0.80 cm in case Oyster mushroom<sup>27</sup>.

Effect of Different Sawdust Substrates on biological yield (g), economic yield (g), Dry Yield (g), Biological Efficiency and Benefit Cost Ratio



*Effect on Biological Yield* (g): The highest biological yield (356.6 g/packet) was counted under  $T_3$  and the lowest biological yield (314.3 g/packet) was counted under treatment  $T_2$  (Table 2). The result of this present study is

supported by the result of Baysal *et al.* (2003), who found the highest yield of Oyster mushroom (*Pleurotus ostreatus*) with the substrate composed of 20% rice husk in weigh<sup>20</sup>.

Table1. Effect of sawdust substrate	s on mycelial grow	th and yield con	tributing character	of Oyster mus	shroom (Pleurotus florida)
-------------------------------------	--------------------	------------------	---------------------	---------------	----------------------------

		•	•	•	•	•			
Treatments	Mycelium	Time from	Time from	Average	Average	Average	Average	Average	Average
	running rate	stimulation	primordia	number of	number of	number of	weight of	length of	thickness
	in spawn	to	initiation	primordia	fruiting	effective	individual	stripe	of pileus
	packet (cm)	primordia	to harvest	/packet	body	fruiting	fruiting	(cm)	(cm)
		initiation	(days)		/packet	body	body(g)		
		(days)				/packet			
$T_1$	0.58ab	6.33c	3.67b	79.23ab	53.42ab	42.32ab	3.62ab	1.37ab	0.60c
$T_2$	0.60ab	6.42bc	3.33c	74.36b	50.25b	39.24b	4.07ab	1.30ab	0.73a
$T_3$	0.62a	6.67b	4.00a	68.36c	48.36c	36.25c	4.31a	1.33ab	0.67b
$T_4$	0.63a	6.66b	3.87a	86.67a	61.23a	48.62a	2.94b	1.43a	0.70a
$T_5$	0.58ab	7.33ab	3.33c	72.54b	49.21b	39.54b	4.18a	1.33ab	0.67b
$T_6$	0.55b	8.67a	3.67b	61.00d	45.63d	34.74d	3.22ab	1.17b	0.57c
CV (%)	6.08%	16.04%	19.36%	7.32%	27.82%	23.10%	17.23%	8.91%	20.02%
LSD (0.05)	0.058	3.24	1.272	34.49	9.727	4.786	1.168	0.2153	0.2372

Means followed by same letter significantly different at 1% or 5% level of significance

*Effect on Economic Yield (g):* Numerically the highest economic yield (354.3 g/ packet) was counted under  $T_3$  and the lowest economic yield (311.8 g/packet) was counted under  $T_2$  (Table 2). Sarker *et al.* (2007) found appreciable variations in economic yield under different substrate-supplement combinations<sup>27</sup>.

*Effect on Dry Yield (g):* The highest dry yield (35.43g/packet) of mushroom was found from  $T_3$  treatment and the lowest dry yield (31.18 g/ packet) was found from  $T_2$  (Table 2). The result of the present study is supported by Ahmed *et al.* (2013) who observed significant effects of various substrates on diameter and length of stalk also diameter and thickness of pileus<sup>34</sup>. He also found that lower diameter of pileus produced the lowest yield and concluded that the diameter of pileus increased the quality and yield of mushroom and highest dry yield from mango sawdust. Sarker *et al.* (2007) found the range of dry yield from 4.28 to 29.98, which is more or less similar to this study<sup>27</sup>.

*Effect on Biological Efficiency:* The highest biological efficiency (212.8%) was calculated from the  $T_3$  and the lowest biological efficiency (189.9%) was calculated from  $T_4$  (Table 2). The present findings are supported by previous workers (Kalita *et al.*, 1997; Shen and Royse,

2001; Obodai *et al.*, 2003)<sup>36-38</sup>. Kalita *et al.* (1997) observed biological efficiency for different substrates ranged from 35.2 to 60.9  $\%^{36}$ . Shen and Royse (2001) found supplements combined with basal ingredient result better mushroom quality as well as biological efficiency<sup>37</sup>. Obodai *et al.* (2003) found biological efficiency (BE) followed a pattern and ranged from 61.0% to 80.0%<sup>38</sup>.

*Effect on Cost Benefit Ratio:* The highest cost benefit ratio (5.08) was calculated for  $T_5$  treatment and the lowest cost benefit ratio (3.25) was found for  $T_1$  (Table 2). Results supporting the present study were found in the literature (Ahmed *et al.*, 2013; Sarker *et al.*, 2007; Lim *et al.*, 1997)<sup>25, 27, 39</sup>. Lim *et al.* (1997) analyzed the cost and return of *Volvariella* and *Pleurotus* mushroom production and found the ROI of 8.9 and 5.1, respectively<sup>39</sup>. Ahmed *et al.* (2013) also observed the benefit cost ratio of 73.2, 23.78 and 16.23 in case of *Pleurotus sajor*-caju<sup>34</sup>. The cause of these variations between the results of this study might be due to consideration of other costs involved in the production of Oyster mushroom or might be due to measuring system. Sarker *et al.* (2007) mentioned the performances of substrates were significantly differed based on benefit cost ratio<sup>27</sup>. They reported the highest cost benefit ratio of 6.50 with wheat straw.

Treatments	Biological Yield (g)	Economic Yield (g)	Dry Yield (g)	Biological Efficiency (%)	Cost Benefit Ratio
$T_1$	319.2d	317.0d	31.70b	205.2b	3.25c
$T_2$	314.3d	311.8d	31.18b	202.4b	4.81b
T <sub>3</sub>	356.6a	354.3a	35.43a	212.8a	4.65b
$T_4$	336.9c	334.7c	33.47ab	189.9d	4.57b
$T_5$	354.9b	352.7b	35.27a	195.7c	5.08ab
$T_6$	339.9c	337.7c	33.77ab	198.7c	4.92ab
CV (%)	7.21%	7.29%	7.50%	7.21%	7.44%
LSD (0.05)	49.3	49.5	5.43	29.62	0.562

Means followed by same letter significantly different at 1% or 5% level of significance

#### **CORRELATION STUDY**

A highly significant correlation between average number of fruiting body and biological yield was observed when saw dust was supplemented with wheat bran (Fig. 1). The relationship showed a quadratic equation as  $y = -1.0565x^2 + 100.13x - 2151.5$  (R<sup>2</sup> = 0.8155\*\*). Where y = biological yield and x = average number of fruiting body. The



majority of total variation in biological yield of the Oyster mushroom can be explained by this equation. The  $R^2$  value indicated that 81.55% of biological yield of Oyster

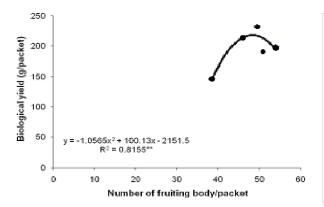


Fig.1: Functional relationship between average numbers of fruiting body with biological yield as influenced by different sawdust with wheat bran.

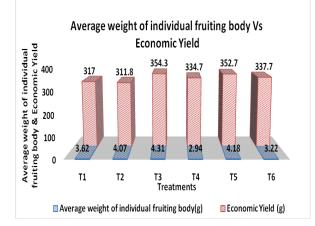


Fig. 4. Effect of different sawdust on relationship between average weight of individual fruiting body with economical yield

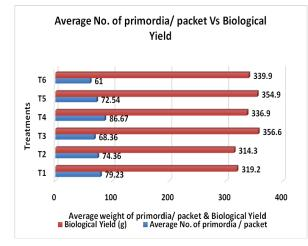


Fig. 5. Effect of different sawdust on relationship between average number of primordia with biological yield

#### CONCLUSION

Effect of different sawdust substrates on the growth and yield of *Plerotus florida* was observed. It may offer economic incentives for agribusiness to examine these



mushroom (*Pleurotus florida*) was attributed to the average number of fruiting body.

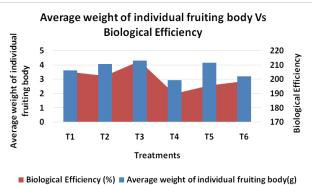


Fig. 2. Effect of different sawdust on relationship between average weight of individual fruiting body with biological yield

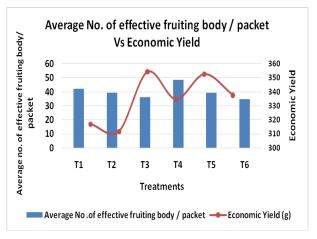


Fig. 3. Effect of different sawdust on relationship between average numbers of effecting fruiting body with economical yield

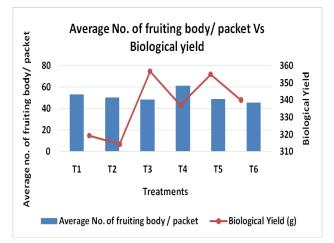


Fig. 6. Effect of different sawdust on relationship between average numbers of fruiting body with biological yield

residues as valuable resources and develop new enterprises to use them to produce nutritious mushroom products. Therefore, the mushroom cultivation may become one of the most profitable agribusiness that could produce food products from different substrates and help to dispose them in an environment friendly manner. The highest average number of effective fruiting body was obtained from  $T_4$  sawdust substrate. Amongst all the treatment,  $T_3$  was found as a best substrate in terms of the highest average weight of individual fruiting body, biological yield, economic yield and dry yield, biological efficiency.

### ACKNOWLEDGEMENT

National Mushroom Development and Extension Center laboratory Savar, Dhaka, Bangladesh is gratefully acknowledged for their kind cooperation regarding the supply the fruiting body of Oyster mushroom and recorded the atomic absorption data. I would like to gratefully acknowledged Department of Biochemistry, Sher-e-Bangla Agricultural University, Dhaka, Bangladesh for financial support my M.Sc. research work.

#### REFERENCES

- Godfrey, E.Z., Siti, M.K. and Judith, Z.P. 2010. Effects of temperature and hydrogen peroxide on mycelial growth of eight *Pleurotus* strains. *Scientia Horticulture*. **125**, 95-102. DOI: 10.1016/j.scienta.2010.03.006.
- 2. Chang, S. T. 2006. Development of the culinarymedicinal mushrooms industry in China: past, present and future. *Int. J. Medicinal Mushroom.* **8**, 1–17.
- Akinmusire, O.O., Omomowo, I.O. and Oguntoye, S.I. 2011. Cultivation performance of *Pleurotus Pulmonarius* in Maiduguri, North Eastern Nigeria, using wood chippings and rice straw waste. *Advances in Environmental Biology*. 5 (8), 2091-2094.
- Jonathan, S.G., Okorie A.N., Garuba, E.O. and Babayemi, O.J. 2012. Bioconversion of sorghum stalk and rice straw into value added ruminant feed using *Pleurotus pulmonarius. Nature and Science.* 10 (4), 10-16.
- Alexopoulos, C.J., Mims, C.W. and Blackwell, M. 1996. *Introductory Mycology*. John Wiley & Sons, Inc, New York, p. 43.
- Rajarathnam, S., Shashirekha, M.N. and Rashmi. 2003. Biochemical changes associated with mushroom browning in *Agaricus bisporus* (Lange) Imbach and *Pleurotus florida* (Block and Tsao): *Commercial implications. Journal of the Science of Food and Agriculture*. 83, 1531–1537.
- Shah, Z.A., Ashraf, M. and Ishtiq, M. 2004. Comparative study on cultivation and yield performance of Oyster mushroom (*Pleurotus ostreatus*) on different substrates (Wheat straw, Leaves, saw dust). *Pak. J. Nutri.*, **3**, 158-160.
- 8. Beetz, A. and Kustida, M. 2004. *Mushroom Cultivation and Marketing*. ATTRA Publication # IP 087, Retrieved from: http://attra.ncat.org/attrapub/mushroom.html.
- Mane, V.P., Patil, S.S., Syed, A.A. and Baig, M.M.V. 2007. Bioconversion of low quality lignocellulosic agricultural waste into edible protein by *Pleurotus* sajor-caju (Fr.) Singer. Journal of Zhejiang University of Science. 8 (10), 745-751.
- Lourdes, A.T., Arvin, S.M.A. and Jerremy, B.R. 2008. Agronomic Responses of Oyster Mushroom (Pleurotus ostreatus.) on Different Agricultural Wastes as Substrates. Retrieved from: http://region1. dost. gov.ph/IPSF % 20compilations/pdf%20files/agronomic % 20responses. pdf, (Accessed on: November 8, 2008).

Bioresearch

- Jonathan, S.G., and Esho, E.O. 2010. Fungi and Aflatoxin detection in two Oyster mushrooms *Pleurotus ostreatus* and *Pleurotus pulmonarius* from Nigeria. *Electronic Journal of Environmental*, *Agricultural and Food Chemistry (EJEAFche)*. 9 (11), 1722-1730.
- 12. Chang, S.T., and Miles, P.G. 1988. *Edible Mushroom and their cultivation*. CRC press, Inc. Boca Raton, Florida U.S.A. 27, pp. 83-88.
- Hadwan, H.A., Al-Jaboury, M.H., Hassan, A.O. 1997. Suitability of different substrates and amendments on the cultivation of oyster mushroom Collection of Thesis Materials, S & T, Development, Environment and Resources. Proc. 96 FUZHOU international, Symposium on the development of juncau industry, pp. 215–221.
- Mata, G. and Savoie, J.M. 2005. Wheat straw. Gush R (Editors), Mushroom's Grower's Handbook 2. Mush World, Seoul.
- Kent, N.L. and Evers, A.D. 1994. *Technology of Cereals*. 4<sup>th</sup> Edition, Pergmon Press, Oxford, pp. 276-301. doi:10.1533/9781855736603.276
- Zadrazil, F. and Brunnert, F. 1981. Investigation of physical parameters important for the solid state fermentation of straw by white rot fungi. *Eur. J. Appl. Microbiol. Biotechnol.* 11, 183–188.
- Platt, M.W., Hadar, Y., Henis, Y. and Chet, I. 1983. Increased degradation of lignocellulose by *Pleurotus* in Florida. *Eur. J. Appl. Microbiol. Biotechnol.* 17, 140-142.
- 18. Platt, M.W., Hadar, Y. and Chet, I. 1984. Fungal activities. Microbiol. *Biotechnol.* **20**, 150-154.
- Jandaik, C.L. and Goyal, S.P. 1995. Farm and farming of Oyster mushroom (Pleurotus spp.), Singh & Chaube (editors). Mushroom Production Technology. G. B. Pant Univ. Agri. and Tech., Pantnagar, India, pp. 72-78.
- Baysal, E., Peker, H., Kemal, M. and Temiz, A. 2003. Cultivation of Oyster mushroom on waster paper with some added supplementary materials. *Bioresour. Technol.* 89, 95-97.
- Khan, M.A., Amin, S.M.R., Uddin, M.N., Tania, M., and Alam, N. 2008. Comparative study of the nutritional composition of Oyster mushrooms cultivated in Bangladesh. *Bangladesh J. Mushroom.* 2, 9–14.
- Moonmoon, M., Uddin, M.N., Ahmed, S., Shelly, N.J. and Khan, M.A. 2010. Cultivation of different strains of king Oyster mushroom (*Pleurotus eryngii*) on saw dust and rice straw in Bangladesh. *Saudi J. Biol. Sci.* 17, 341–345.
- Viziteu, G. 2000. Substrate-cerial Straw and Corn Cobs. In: Mushroom Grower's Handbook 1, Gush, R. (Ed.). P and F Publishers, USA, ISBN- 10: 0932551068, pp. 86-90.
- Bhattacharjya, D.K., Paul, R.K., Miah, M.N., Ahmed, K.U. 2014. Effect of Different Saw Dust Substrates on the Growth and Yield of Oyster Mushroom (*Pleurotus* ostreatus). *IOSR Journal of Agriculture and Veterinary Science (IOSR-JAVS)*. 7, (2), 38-46. e-ISSN: 2319-2380, p-ISSN: 2319-2372.
- 25. Amin, S.M., Rahman, M.M., Hossain, M.M., Haque, M.M. and Sarker, N.C. 2007. Effect of different substrates on the growth and yield of five selected

oyster mushrooms. Bangladesh J. Mushroom. 1, 21-25.

- Pati, S.S., Ahmed, S.A., Telang, S.M. and Bai, M.M.V. 2010. The nutritional value of *Pleurotus Ostreatus* (JACQ.:FR.) KUMM cultivated on different lignocellulosic agrowastes. *Innovative Romanian Food Biotechnology*. 7, 66-76.
- Sarker, N.C., Hossain, M.M., Sultana, N., Mian, H., Karim, A.J.M.S. and Amin, S.M.R. 2007. Performance of Different Substrates on the Growth and Yield of *Pleurotus ostreatus* (Jacquin ex Fr.) Kummer, *Bangladesh J. Mushroom.* 1 (2), 9-20.
- Gomez, K.A. and Gomez, A.A. 1984. Statistical procedures for agricultural research. John Wiley & Sons, Inc. New York.
- Khan, S.M., Mirza, J.H. and Khan, M.A. 1991. *Studies* on *Shiitake mushroom (Lentinula edodes)*. Proc. 13<sup>th</sup> Int'l. Con. Sci. Culti. Edible Fungi. Dublin, Irish Republic, pp. 503-508.
- Kalita, P., Mazumder, N. and Kalita, P. 2001. Performance of Oyster mushroom (*Pleurotus spp.*) on certain plant wastes. Horticultural Res. Stat. Assam Agricultural University, Assam, India. J. the Agricultural Sci., Society of North East India. 14 (2), 221-224.
- Khan, A.M., Khan, S.M., Khan, S.M. 2001. Studies on the cultivation of Oyster mushroom *Pleurotus ostreatus* on different substrates. *Pakistan J. Phytopath.* 13 (2), 140-143.
- Dhoke, R.A., Chavan, R.A. and Jadhay V. T. 2001. Cropping period and yield of Oyster mushroom (*Pleurotus sajor-caju*) on different agrosubstrate. *Madras Agril. J.* 88 (4-6), 327-329.
- Royse, D.J. 2002. Influence of spawn rate and commercial delayed release nutrient levels on *Pleurotus cornucopiae* (Oyster mushroom) yield, size and time to production. *Appl. Microbiol. Biotechnol.* 58 (4), 527-531.
- Ahmed, M., Abdullah, N., Ahmed, K.U. and Bhuyan, M.H.M.B. 2013. Yield and nutritional composition of oyster mushroom strains newly introduced in Bangladesh. *Pesq. agropec. Bras. Brasília.* 48 (2), 197-202.
- Yoshida, N., Takahashi, T., Nagao, T. and Chen, J. 1993. Effect of edible mushroom (*Pleurotus ostreatus*) cultivation on in vitro digestibility of wheat straw and sawdust substrate. *J. Japanese Soc. Grassland Sci.* **39** (2), 177-182.
- Kalita, M.K., Rathaiah, Y. and Bhagabati, K.N. 1997. Effects of some agro-wastes as substrate for Oyster mushroom (*Pleurotus sajor-caju*) cultivation in Assam. *Indian J. Hill Farming*. **10** (1-2), 109-110
- Shen, Q. and Royse, D. 2001. Effect of nutrient supplement on biological efficiency, quality and crop cycle time on maittake (*Griofola frondosa*). Appl. Microbiol. Biotechnol. 57, 74–78.
- Obodai, M., Okine, C. and Vowotor, K.A. 2003. Comparative study on the growth and yield of *Pleurotus ostreatus* mushroom on different lignocellulosic by-products, Food Res. Inst. Accra, Ghana. *J. Industrial Microbiology and Biotechnology*. 30 (3), 146-149.



 Lim, J.H., Yu, Y.G., Choi, I.G., Ryu, J.R., Ahn, B.Y, Kim, S.H. and Han, Y.S. 1997. Cloning and expression of superoxide dismutase from Aquifex pyrophilus, a hyperthermophilic bacterium. *FEBS Letters.* 406, 142–146.

Study on growth

199